fan filters



"TP19_IP55" SERIES

Description: Roof Exhaust Unit IP55

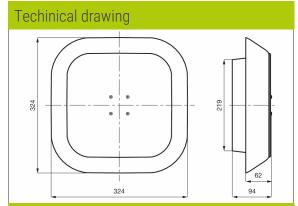


Type of material: Standard colour: Protection degree: Fixing method:

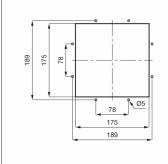
Plate thickness: Storage temperature: Motor Lifetime L10 at 25°C 80%RH (approx.): Working class of capacitor: Motor protection: Electrical connection: Earth connection: Appliance class: Type of filter media:

Filtering class:

Degree of separation: Dust retention capacity: Note: Weight: Approvals:

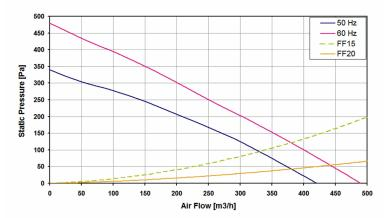


Mounting cut-out



resistant

ABS/PC alloy and aluminium RAL 7035 - other colours on request IP55, according to EN 60529 standard By No 8 Ø4x16 mm screws for thermoplastic material any from -20°C to +60°C 115V 75,000h 50Hz; 80,000h 60Hz 230V 59,000h 50Hz; 73,000h 60Hz class B thermal by terminal block 3 poles L-N-PE (by terminal block, PE pole) class I thermo-linked progressive structure synthetic fibre class G2 more metallic net according to EN 779 67% - DIN 24185 (without net) 380 m/g^2 filter media is washable about 10 times 2.1 Kg CE



Model	Voltage	Frequency	Rated Current	Rated Power	Max Air Flow**	Static Pressure	Fan Noise	Rated Temp. Range	Approvals
	(V)	(Hz)	(A)	(W)	(m3/h)	(Pa)	[db(A)]	(°C)	
TP19U115B55	115 V a.c.	50/60	0.62/0.64	66/74	420/490	340/480	67.9/71.0	-10 - +60	CE
TP19U230B55	230 V a.c.	50/60	0.309/0.360	70/83	420/490	340/480	67.9/71.0	-10 - +60	CE

data with uncertainty of 10%

All specifiations, data and drawing are subject to change without notice and are approximate.